



**Operating Manual**\*

<sup>\*</sup>You can also download other language versions of this manual from the home page www.hoovi.at.

### Important information

- Please carefully read the entire manual BEFORE USE to avoid hazards/injuries. Inappropriate use can result in injuries.
- Please keep this manual in a safe place and adhere to the safety and warning information contained in the manual.

### Safety / Warning information

- Deeflexx is not a hearing protection device
- Please pay attention to sound levels, as high levels can lead to hearing damages or hearing loss!
- CAREFUL! Risk of cuts and injury at the edges and corners of the Deeflexx and additional diffuser. Carefully mount/dismount additional diffuser. Do not direct the Deeflexx/additional diffuser towards persons.

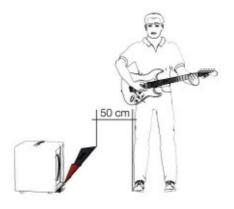
#### **Deeflexx:**

- Treat it like your guitar. Dropping the device or external force impact can lead to deformation and breakage. Do not re-use broken or defective components.
- No pressure may be exerted on the device during operation/transport; never stack more than two Deeflexx units on top of each other.





- Do not expose Deeflexx to heat sources that produce a lot of heat (heating units, stoves, floodlights, spotlights etc.).
- Minimum safety clearance of 2 metres for audience, do not use with crowds (risk of tripping)
- Adhere to your own safety clearance, including other musicians on stage (risk of tripping)
- Do not stack amplifiers/speakers on top of each other



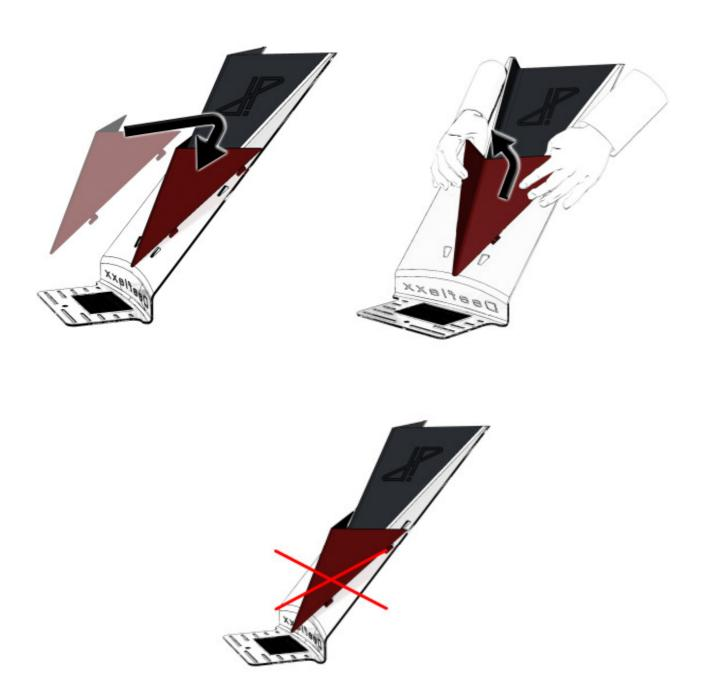


#### **Delivery scope**

- Deeflexx
- Additional diffuser

### Note

- Lock additional diffuser into upper/first opening. Do not use lower/second opening, do not bend additional diffuser
- Materials used for the Deeflexx and the production process are subject to tolerances. This results in small variances, which are not considered production errors

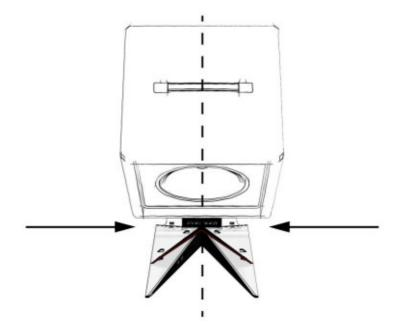


## **Highlights**

- Absolutely NO BEAM
- Same sound for musicians and audience
- Sound radius 0.5 7 m, more than  $180^{\circ}$
- Enhanced zones for musicians
- Very easy assembly no installation required

## Information for use

- Centring the Deeflexx
- Slightly tilt housing upward

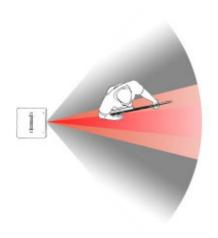


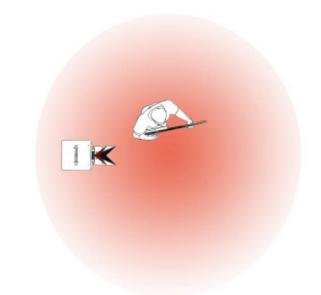


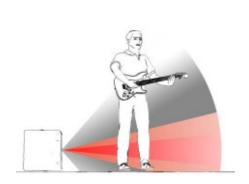
# **Comparison Beam - Deeflexx**

BEAM

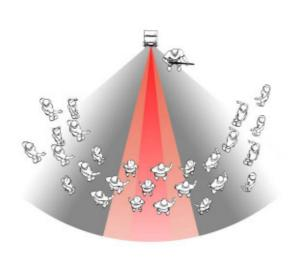
Deeflexx

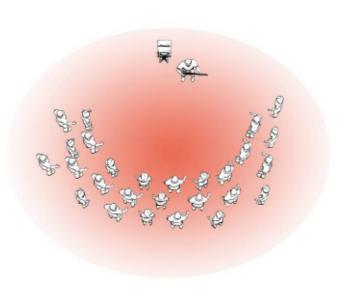










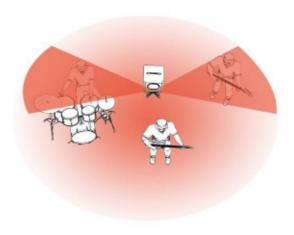


## **Enhanced zones**

Deeflexx without additional diffuser



Deeflexx with additional diffuser



# Microphone configuration

## Live

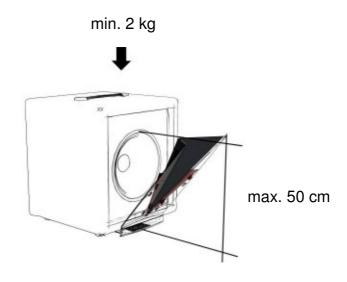


## Studio



### **Speakers / Cabinets:**

- 1 x 12" / 1 x 10" / 1 x 8" Cabinet / Combo
- 2 x 12" Cabinet
- Max. speaker height: 50 cm
- Min. cabinet / amplifier weight: 2kg; otherwise add extra weight



### **Transport - Storage**

- The Deeflexx is stored/transported lying on its side (case) remove additional diffuser if required
- Insert cloth/wrap between the devices, secure sides
- Storage temperature:  $-20^{\circ}\text{C} +40^{\circ}\text{C}$



## **Cleaning / Maintenance**

- Moist cloth (cotton), use small amounts of washing-up liquid for severe staining
- DO NOT USE: alcohol/solvents, abrasive/corrosive materials

## **Disposal**

The Deeflexx and additional diffuser are not considered household waste. They must be disposed of at a municipal collection location or in accordance with the applicable local provisions.

### **Technical data**

Type description	Deeflexx
Dimensions L x W x H (lying down)	approx. 650 x 280 x 120 mm
Height ( standing)	approx. 450 mm
Weight	approx 1.3 kg
Temperature	-20°C - +40°C



Subject to technical changes without notice / Status February 2011 / © 2011 Hubert Hochleitner – HooVi

Fa. Hubert Hochleitner I Gallzeiner Weg 8 I 6130 Schwaz I Austria I www.hoovi.at I info@hoovi.at

You can also download other language versions of this manual from the home page www.hoovi.at.